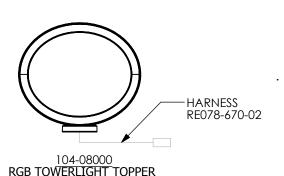
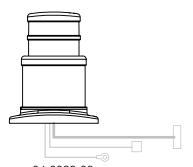
INSTRUCTIONS TO MOUNT RGB TOPPER ON BALLY SUPER CANDLE

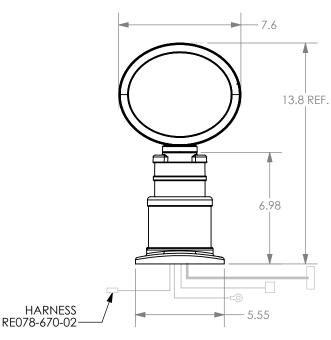


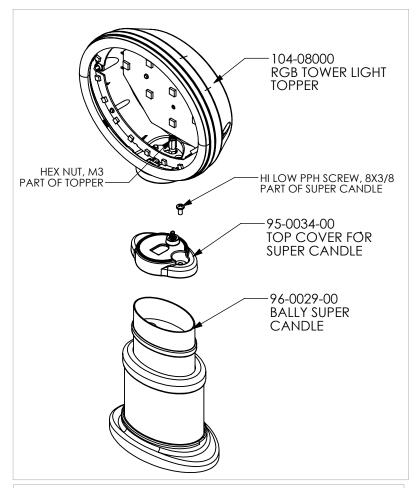
95-0034-00 TOP COVER WITH SCREW FOR SUPER CANDLE





96-0029-00 BALLY SUPER CANDLE





- Open RGB tower light topper, remove front bezel, plexiglass and harness RE078-670-02
- Remove top cover from Bally super candle
- Arrange the topper power harness through the supercandle from the bottom to the top with 2 pins
- connector facing up.

 Install top cover 95-2860-00 on super candle, using same screw that come with supercandle.
- Mount RGB tower light topper over supercandle using
- Plug harness 2 pins connector (R078-670-02) to RGB topper LED board connector J9
- Install back plexiglass & front bezel on RGB topper
 For more information to setup and install RBG tower light topper refer to RGB tower light topper Manual.

