

INSTRUCTIONS TO MOUNT RGB TOWER LIGHT TOPPER ON ARISTOCRAT VERIDIAN CABINETS



RGB TOPPER CONNECTOR MOLEX MALE 03-09-2022



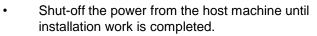
RGB TOWERLIGHT TOPPER 104-08000



RGB TOWERLIGHT TOPPER POWER HARNESS RE078-670-02 PART OF 104-08000








- Uninstall supercandle from Aristocrat Viridian
 Cabinets
- Remove top cover, tiers and plastic shield from supercandle.
- Drill thru hole .20" diameter on front hole from top to bottom as shown on picture





TOP COVER TO BE REPLACED



FRONT HOLE TO BE DRILLED

.20" DIAMETER THRU HOLE



HARNESS RE078-670-02







CANDLE BASE ADAPTER 96-2860-00

- Arrange the harness RE078-670-02 through the super candle from the bottom to the top with 2 pins connector facing up.
- Replace and screw candle base adapter 95-2860-00, using same screw that come with super candle.
- Open RGB tower light topper, remove front bezel, base topper, unscrew lower LED board to attach RGB tower light topper over super candle using PPH Screw M3x10MM




M3 X 10MM PPH SCREW PART OF RGB TOWERLIGHT TOPPER



-3-



LED BOARD CONNECTOR J9



- Plug harness 2 pins connector (**RE078-670-02**) to RGB tower light topper LED board connector J9
- Tie wrap harness for strain relief as shown on picture.
- Install lower LED board and front bezel on topper
- To complete RGB tower light topper installation refer to RGB tower light Manual 104-08000





TIE WRAP

